

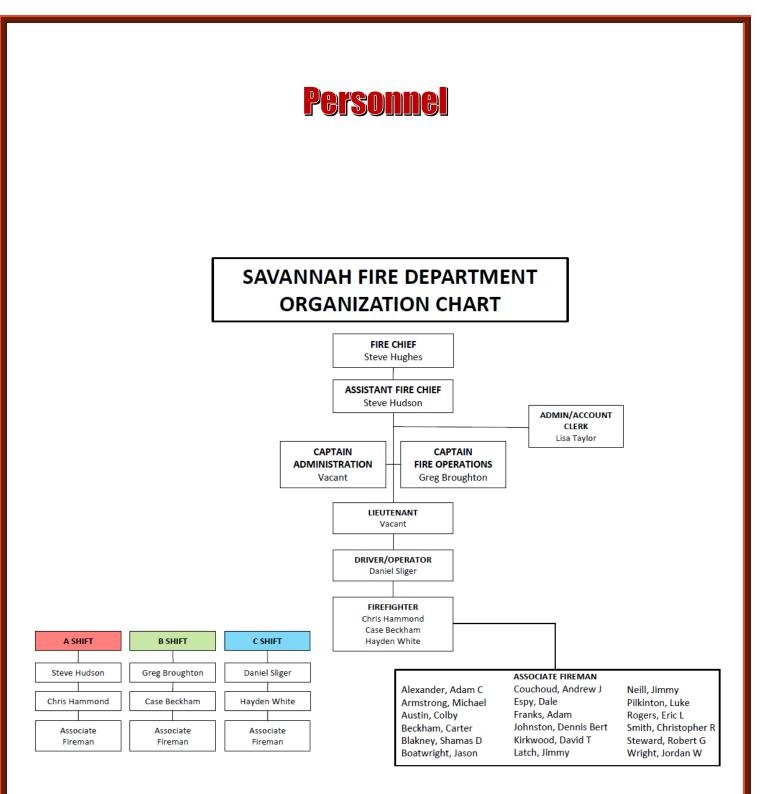
# SAVANNAH FIRE DEPARTMENT

# Annual Report



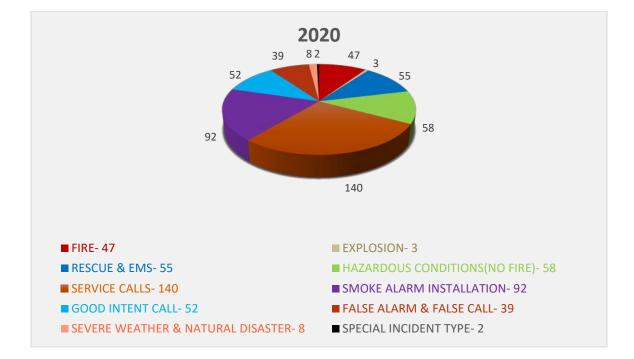
# 2020





# **Annual Calls**

# Total Calls 496



# Fire Related

## **47**

Structure Fires- **15** Grass/Rubbish Fires- **16**  Vehicle Fires- **14** Arson Fires- **6** 

## Expanded Incident Types

#### Fire. Includes fires out on arrival and gas vapor

#### explosions (with extremely rapid combustion).

- 100 Fire, other 2
- 111 Building fire 10
- 112 Fires in structure other than in a building 1
- 113 Cooking fire, confined to container 4
- 118 Trash or rubbish fire, contained 1
- 131 Passenger vehicle fire 13
- 134 Water vehicle fire 1
- 142 Brush or brush-and-grass mixture fire 2
- 143 Grass fire 1
- 151 Outside rubbish, trash or waste fire 12

#### Overpressure Rupture, Explosion, Overheat (No Fire). Excludes steam mistaken for smoke.

251 - Excessive heat, scorch burns with no ignition 3 Rescue and Emergency Medical Service Incident

- 300 Rescue, EMS incident, other 1
- 311 Medical assist, assist EMS crew 30
- 320 Emergency medical service, other 1
- 322 Motor vehicle accident with injuries 14
- 324 Motor vehicle accident with no injuries. 5
- 341 Search for person on land 1
- 350 Extrication, rescue, other 1
- 352 Extrication of victim(s) from vehicle 1
- 365 Watercraft rescue 1

#### Hazardous Conditions (no fires/hazardous materials)

- 400 Hazardous condition, other 2
- 411 Gasoline or other flammable liquid spill 4
- 412 Gas leak (natural gas or LPG) 12
- 421 Chemical hazard (no spill or leak) 1
- 423 Refrigeration leak 1
- 424 Carbon monoxide incident 3
- 440 Electrical wiring/equipment problem, other 2
- 442 Overheated motor 1
- 444 Power line down 2
- 445 Arcing, shorted electrical equipment 3
- 460 Accident, potential accident, other 1



- 461 Building or structure weakened or collapsed 3
- 463 Vehicle accident, general cleanup 21
- 481 Attempt to burn 1

#### Service Calls

- 500 Service Call, other 3
- 510 Person in distress, other 2
- 520 Water problem, other 1
- 531 Smoke or odor removal 5
- 542 Animal rescue 2
- 550 Public service assistance, other 11
- 551 Assist police or other governmental agency 27
- 553 Public service 110
- 554 Assist invalid 56
- 561 Unauthorized burning 15

#### **Good Intent Calls**

- 600 Good intent call, other 3
- 611 Dispatched & cancelled en route 25
- 631 Authorized controlled burning 13
- 651 Smoke scare, odor of smoke 7
- 652 Steam, vapor, fog or dust thought to be smoke 1
- 671 HazMat release investigation w/no HazMat 3

#### False Alarms & False Calls

- 700 False alarm or false call, other 5
- 712 Direct tie to FD, malicious false alarm 1
- 721 Bomb scare no bomb 1
- 733 Smoke detector activation due to malfunction 8
- 735 Alarm system sounded due to malfunction 8
- 736 CO detector activation due to malfunction 3
- 741 Sprinkler activation, no fire unintentional 3
- 743 Smoke detector activation, no fire unintentional 4
- 745 Alarm system activation, no fire unintentional 6

#### Severe Weather & Natural Disasters

- 800 Severe weather or natural disaster, other 6
- 813 Wind storm, tornado/hurricane assessment 1
- 814 Lightning strike (no fire) 1

#### **Special Type Calls**

911 - Citizen complaint 2



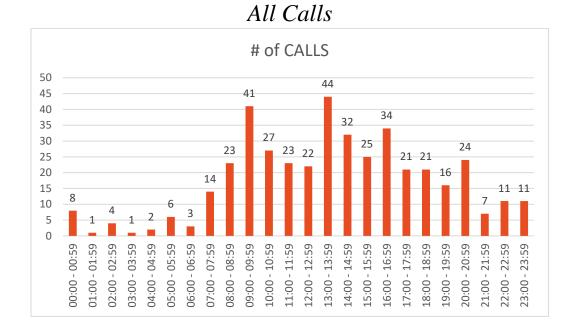
# Property and Contents Value Saved

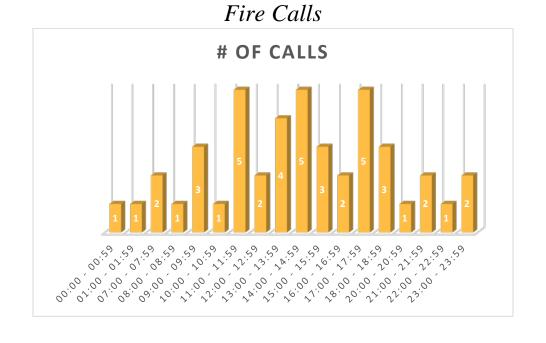
# \$2,066,761.00

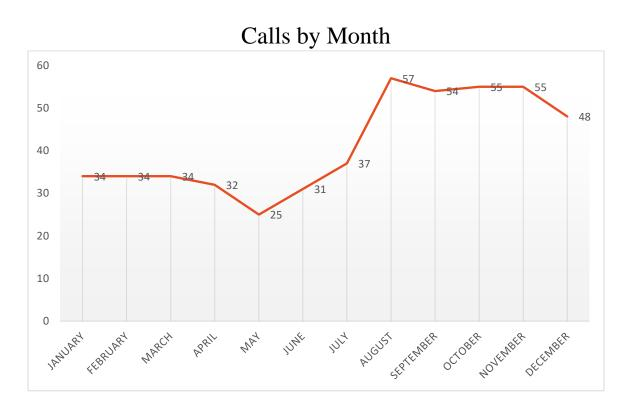




## Calls by Time of Day







# Mutual/Automatic Aid Chart Title Mutual Aid Received Automatic Aid Given 0 5 10 15 20 25

## Training

The members of the Fire Department strive to increase their knowledge and skills throughout the year.

## Total hours of Training 4290 hours

Full-time Training Hours **2526 hours** 

Part-time Training Hours 1764 hours

Average per person **360.9 hours** 

Average per person **92.8 hours** 

Training is conducted in eight general areas;Fire Company OperationsFire OfficerFire Apparatus OperationFire InvestigationsHazardous MaterialsFire PreventionHands-on/Drill GroundFire Codes Enforcement







# **Fire Prevention Activities**

The Department performed Fire Prevention & Safety education to approximately *3000* students and adults.

Topics discussed and handouts included;

Kitchen safety Smoke detectors Portable heat sources Playing with matches/lighters Stop, Drop & Roll College dorm Etc.



Due to Covid-19 restrictions our fire prevention program was done quite differently this year. We sent all the materials for the teachers to preform the education in their class rooms.

We are still preforming teaching/outreach to the Culinary classes (fire safety and extinguishers) and presenting a class on fire investigation to the Law Enforcement class at the Hardin County High School.

## Smoke Alarm Installation

The Fire Department installed *377* smoke detectors in *92* residences through the Tennessee State Fire Marshalls Get Alarmed Program.





"Get Alarmed, TN!" is a grant-funded fire safety education and smoke alarm installation program administered by the State Fire Marshal's Office (SFMO). Launched in November 2012, the program distributes fire safety education and 10-year sealed battery smoke alarms to participating fire departments.